FY2024 3rd Quarter Financial Results and Business reports

eBASE Co.,LTD. TSE code 3835

eBASE Copyright(C) **e**BASE Co.,Ltd. All Rights Reserved

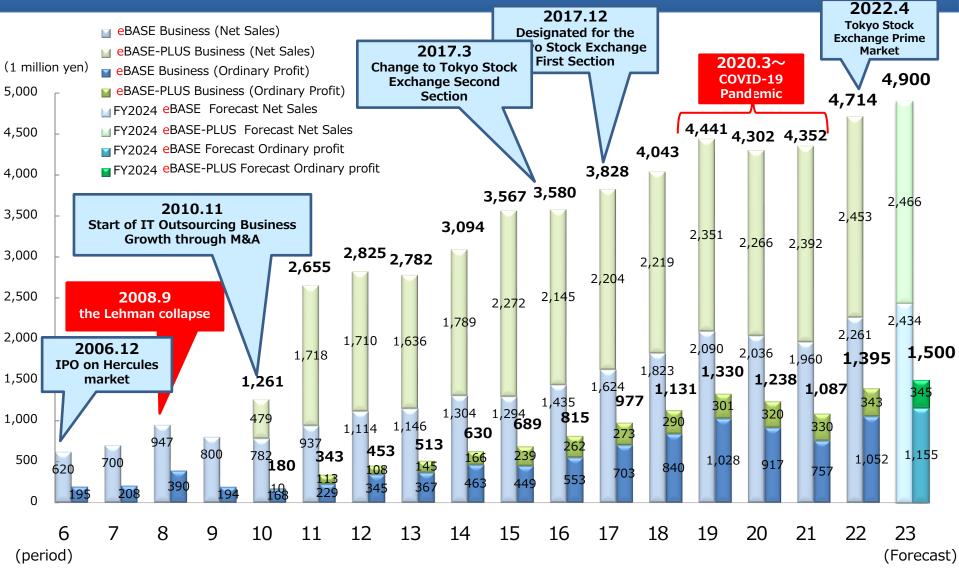
目次

1.	Company Overview	P3
2.	Trends in sales and ordinary income since listing	P4
3.	Current Fiscal Year Financial Report	P5~P7
4.	3Q Segment Overview /eBASE Business	P8~P11
5.	3Q Segment Overview /eBASE-PLUS Business	P12
6.	Year ended March 2024 Earnings forecasts	P13
7.	Capital Position (ROE and ROA, etc.)	P14
8.	Overview and Progress of BtoB Business Strategy / eBASE Business	P16~P27
9.	Overview and Progress of BtoBtoC Business Strategy / eBASE Business	P29~P33
10.	Business Overview and Progress / eBASE-PLUS Business	P35,P36
11.	Corporate Philosophy of eBASE Group	P37

Company Overview

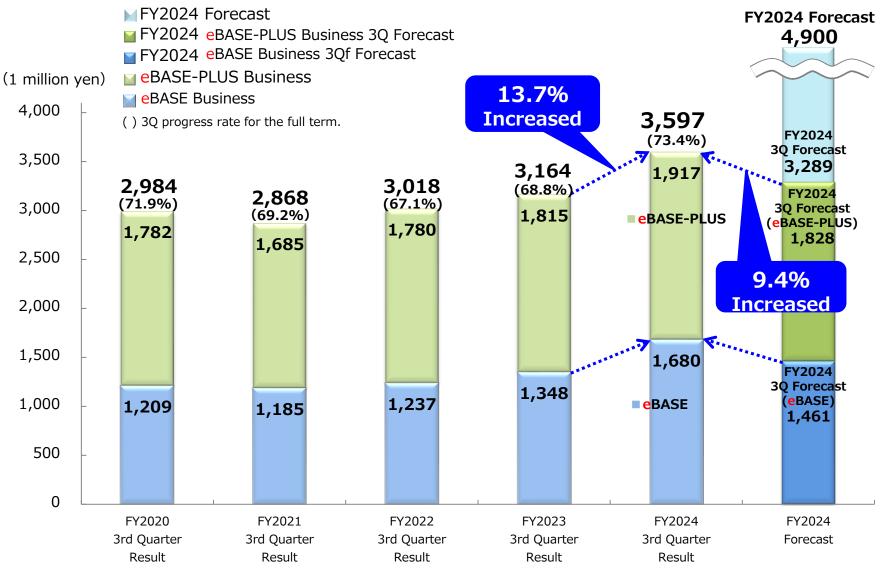
■Company name	eBASE Co., Ltd. (Code number : 3835)						
■Share capital	190 million yen						
Headquarters Location	Commercial Building No.2, 5-4-9, Toyosaki, Kita-ku, Osaka						
Business Description							
eBASE Business	Business of Developing and Selling Product Information Management Systems						
eBASE-PLUS Business	IT Development Outsourcing Business						
Total Number of Group Employees	478(486/ Including Officers)(As of April 2023)						
■ History							
October 2001	Founding of eBASE Co., Ltd.						
December 2006	IPO on the Osaka Securities Exchange Hercules Market						
October 2010	Transitioned to JASDAQ Market Standard						
March 2017	Market Transitioned to the Tokyo Stock Exchange Second Section						
December 2017	Designated as a first-section stock on the Tokyo Stock Exchange						
April 2022	Transitioned to Tokyo Stock Exchange Prime Market						

Trends in sales and ordinary income since listing



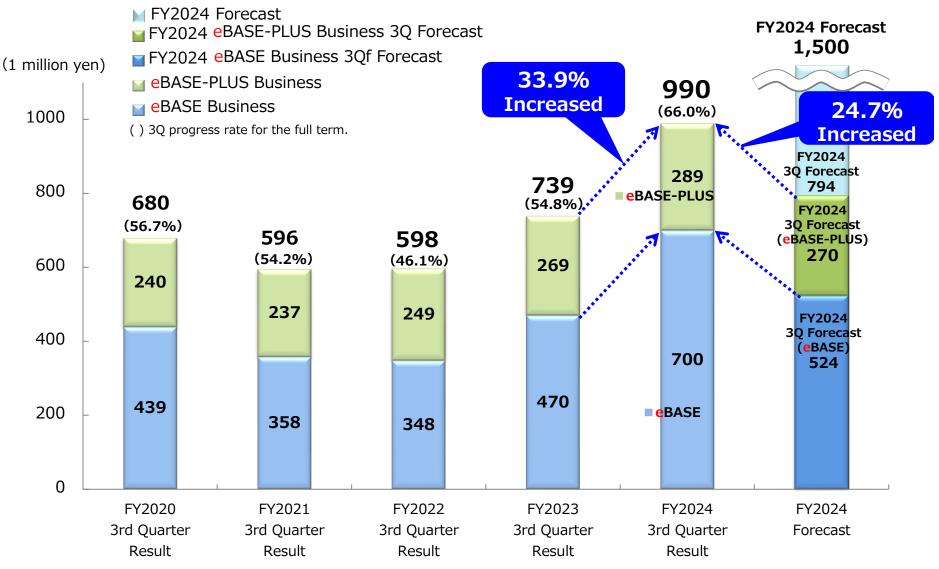
Note 1) For the notation of amounts, transactions between segments are offset and eliminated, and amounts less than one million yen are rounded down.

FY2024/3Q Consolidated Net Sales



Note 1) Intersegment transactions are eliminated.

FY2024/3Q Consolidated Ordinary profit



Note 1) Intersegment transactions are eliminated.

FY2024/3Q Consolidated Results and Consolidated Balance Sheet

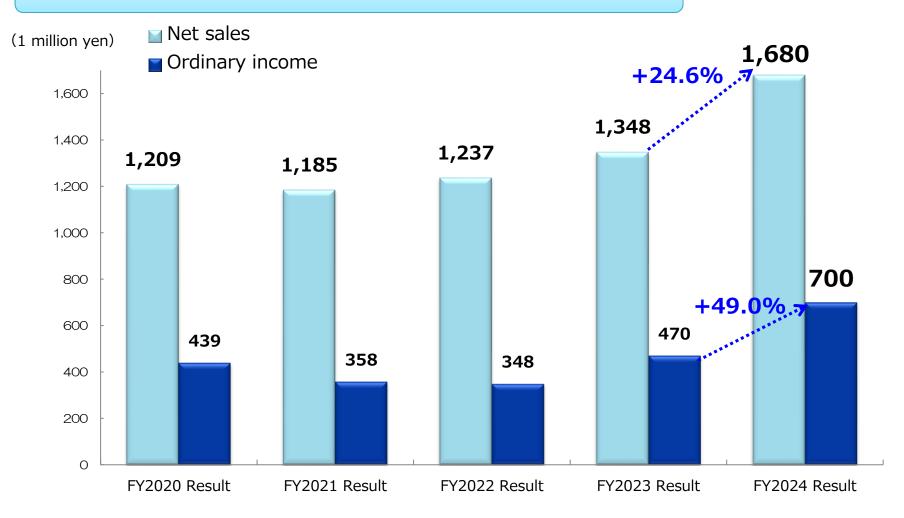
								(1 million ven)
	FY2020 Result		FY2021 Result		FY2022 Result		FY2023 Result	FY2024 Result
Net sales (eBASE Business) (eBASE-PLUS Business) (Intersegment transactions)		2,984 (1,209) (1,782) (-7)		2,868 (1,185) (1,685) (-2)		3,018 (1,237) (1,782) (-2)	3,164 (1,348) (1,817) (-1)	3,597 (1,680) (1,918) (-1)
Operating Income	652		575		598		714	981
Ordinary income (eBASE Business) (eBASE-PLUS Business) (Intersegment transactions)		680 (439) (240) (0)	596 (358) (237) (0)		598 (348) (249) (0)		739 (470) (269) (0)	990 (700) (289) (0)
Net income*				409		410	504	676
	-							e attributable to owners of parent.
		Prior period (As of March 2023)		As of Dec. 31, 2023		Increased/ Decreased		
Current assets		5,569		5,552		-17	Cash and deposits +162, Notes and accounts receivable trade, and contract assets -294, Other +103	
Fixed assets		1,4		1	,526	76		
(Property, plant and quipment+Intangible as	ssets)		(197)	(217)	(20)		
(Other assets)		(1,252)		309)	(56)		
Total assets			-		,078	59		
Current liabilities			719		533	-186	Income taxes payable -178	
Total liabilities			719		538	-181		
Total shareholder's equ	ity	6,2		6	,461	208	Retained earnings +396 (Dividend payment -279) (Net income* +676)	
Subscription rights to sl	nares		12		7	-4		
Total net assets		6,2		6	,540	240		
Total liabilities and net	assets		7,019 7		,078	59		



Note) Amounts less than one million yen are disregarded.

FY2024/3Q Results by Segment / eBASE Business

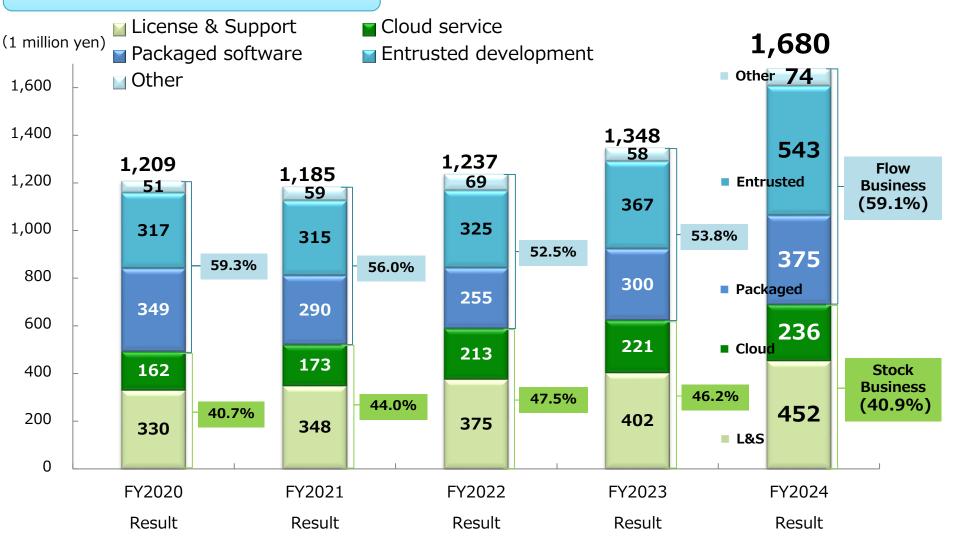
eBASE Business (Packaged software business)



Note 1) Intersegment transactions have not been offset or eliminated.

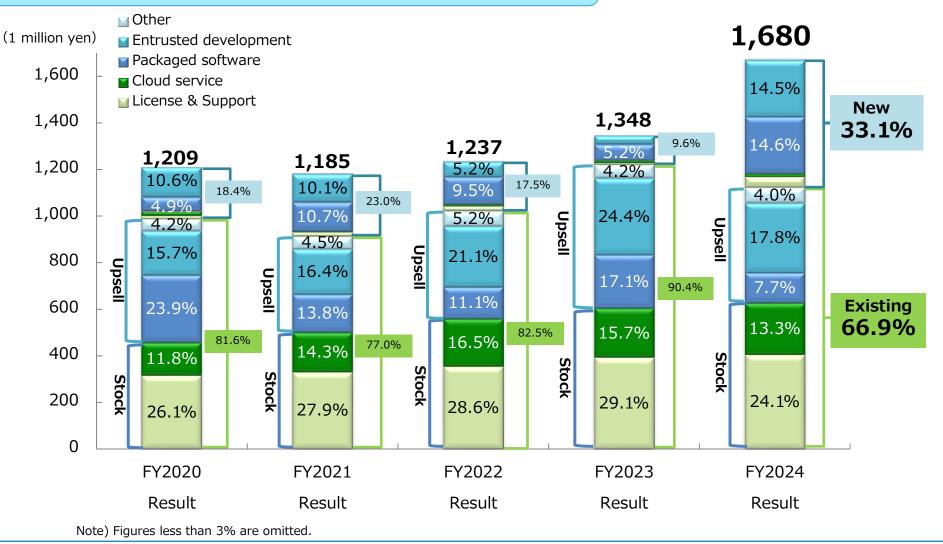
FY2024/3Q Results by Segment / eBASE Business

Sales results by type



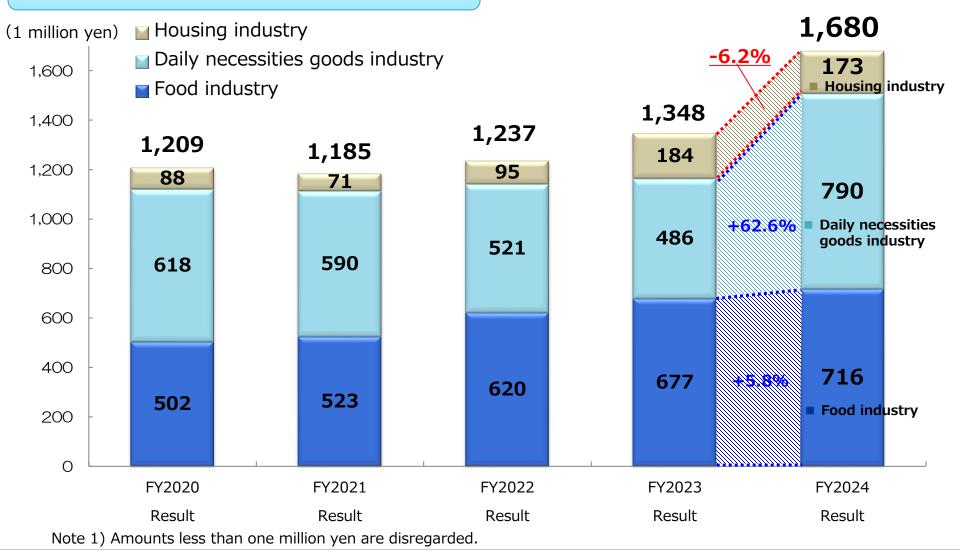
FY2024/3Q Results by Segment / BASE Business

Sales results by new and existing



FY2024/3Q Results by Segment / BASE Business

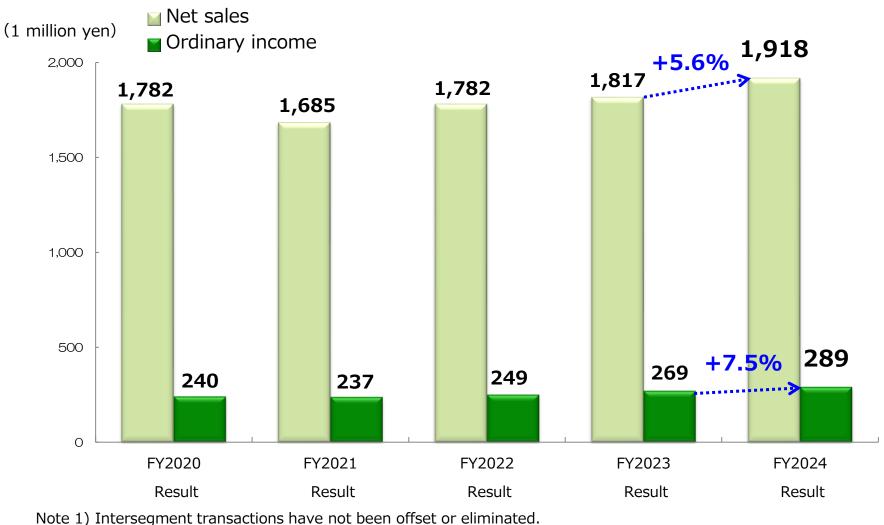
Sales Results by Industry



eBASE Copyright(C) **e**BASE Co.,Ltd. All Rights Reserved

FY2024/3Q Results by Segment / eBASE-PLUS Business

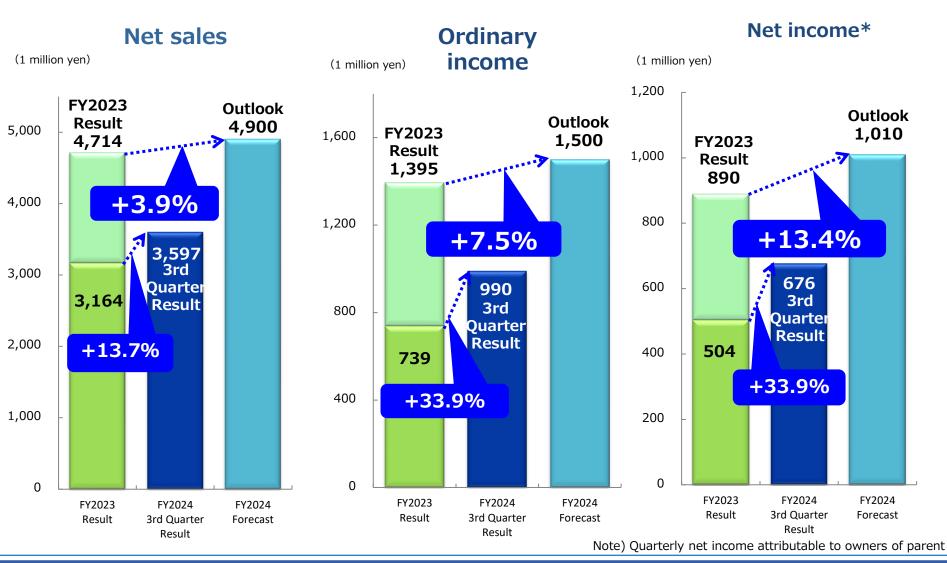
eBASE-PLUS Business (IT Outsourcing Business)



Year ended March 2024 Earnings forecasts

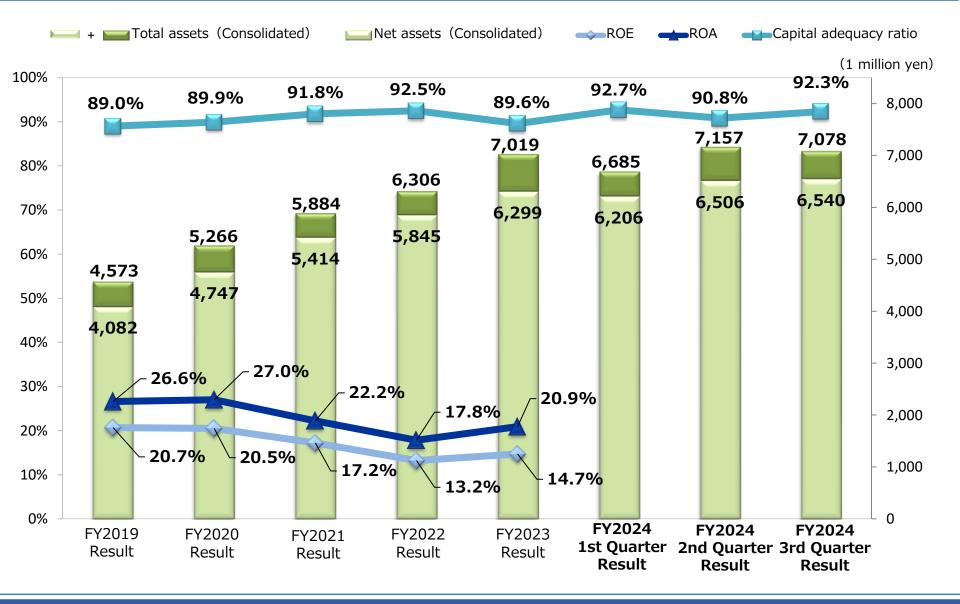
📔 FY2023 3rd Quarter Result 🛛 📔 FY2023 Result

📔 FY2024 3rd Quarter Result 📔 FY2024 Forecast



eBASE Copyright(C) eBASE Co., Ltd. All Rights Reserved

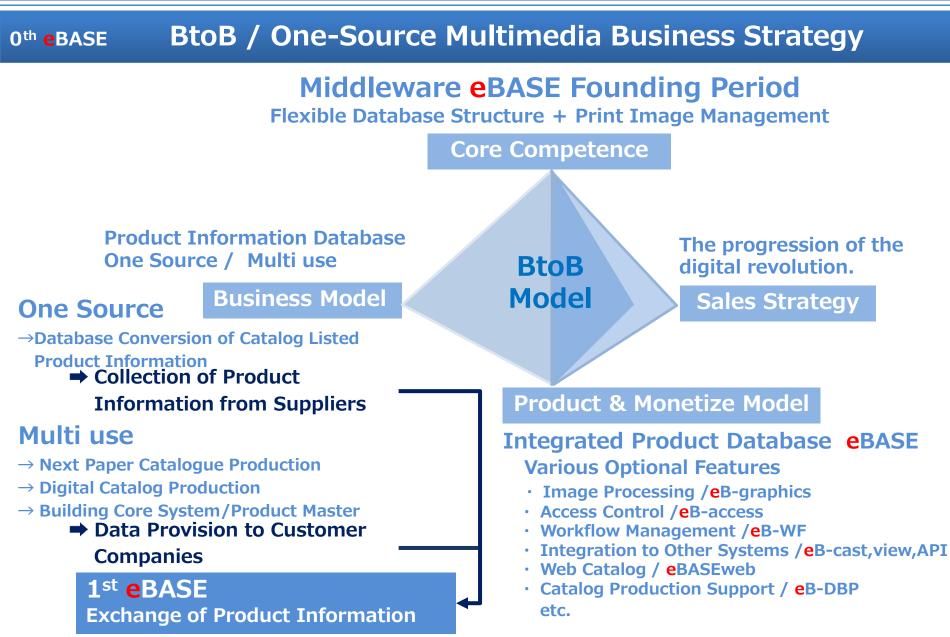
Capital Position (ROE and ROA, etc.)



eBASE Business Report

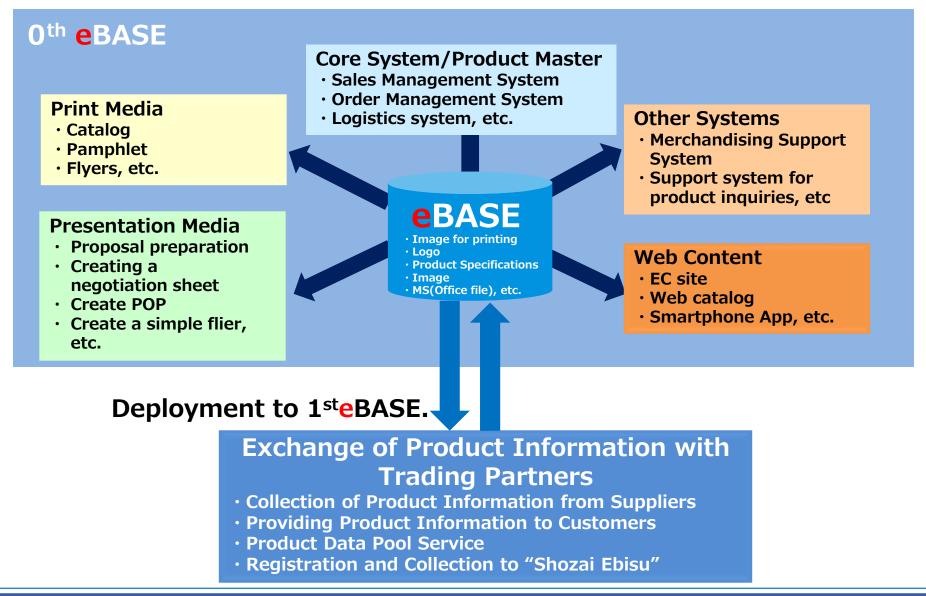
Overview and Progress of BtoB Business Strategies (0th/1st)

eBASE Copyright(C) **e**BASE Co.,Ltd. All Rights Reserved



Note) Our founding business model in 0th eBASE, "One Source Multi Use," is a concept primarily advocated in the printing industry since around the 1990s, before our company was founded.

^{oth}/1st eBASE Overview of eBASE Integrated Product Database by Company



1st eBASE

BtoB/ Industry-specific Product Information Exchange Business Strategy

Current Middleware eBASE

Overwhelming efficiency of system development.

BtoB

Model

Standardization of product information exchange by each industry.

Ingredients, Daily necessities goods (Miscellaneous goods), Consumer electronics, Housing, Medicine(OTC, Prescription drug), Tool, Car Accessories, Sporting goods, Stationery,

Business model

Product Information Data Pooling Service

Shokuzai Ebisu, Raw material Ebisu, Recipe Ebisu, Nichizatsu Ebisu, Kaden Ebisu, Jutaku Ebisu, OTC Ebisu, Bungu Ebisu, Kogu Ebisu, Car Accessories Ebisu, Sporting goods Ebisu, Master data Ebisu

Patents related to BtoB services JP Pat No. 7138289 JP Pat No. 7369392

2nd **e**BASE Expansion into the content business

Product/Monetization

Integrated product database
Package software sales

FOODS eBASE / Foods Safety Information Management System RECIPE eBASE / Cooking recipe information management system GOODS eBASE / Daily necessities Information Management System MDM eBASE / Master Data Management PDM eBASE / New product planning information management system

Overall optimization of product

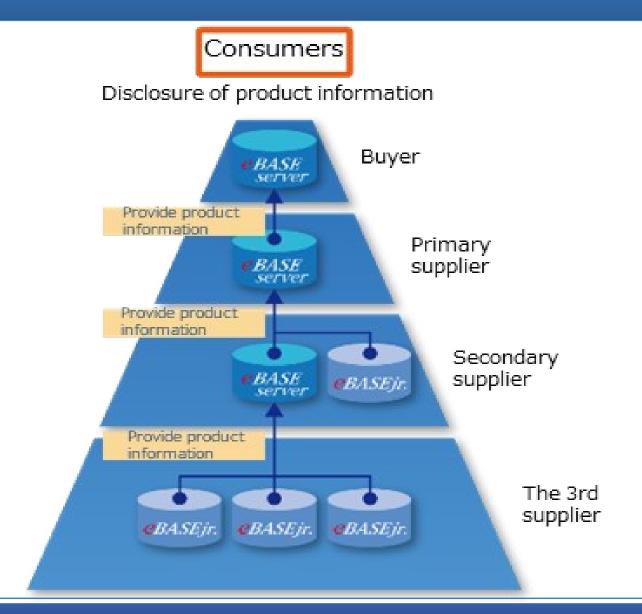
Sales Strategy

information exchange for

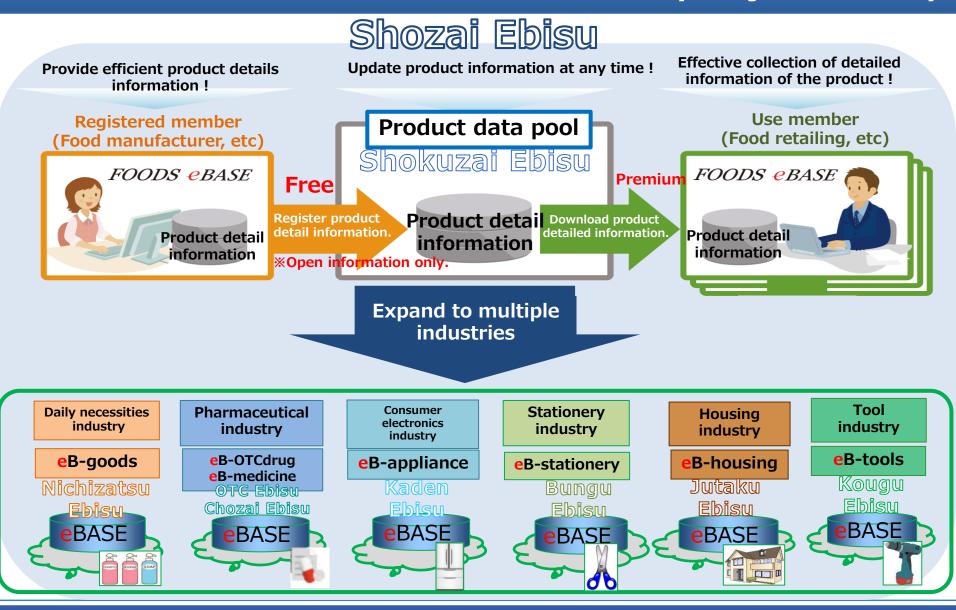
various industries and

Improved productivity.

^{1st} **e**BASE **Overview of Product Information Exchange Services by Industry**

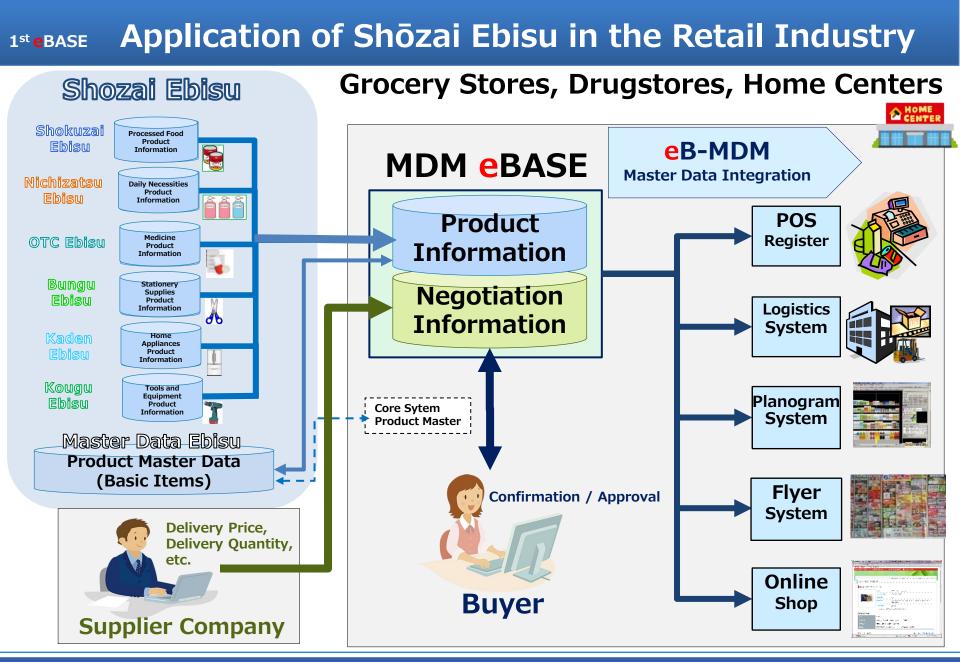


1st eBASE Overview of Product Data Pool Services by Major Industry



eBASE Copyright(C) **e**BASE Co.,Ltd. All Rights Reserved

20

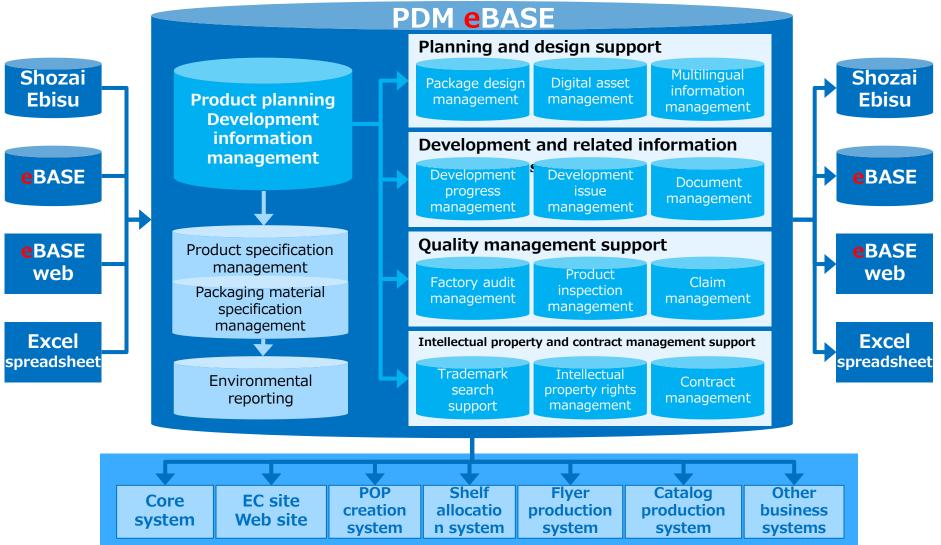


21

1steBASE

Product planning and development support solutions for manufacturers / private label (PB) retailers.

Integrated management and promotion of the use of product information throughout the entire planning, design, and development process!



0th/1st eBASE Food Safety Management / Companies that Adopt FOODSeBASE

■ Food Industry Kansai Super Market Ltd. **COPRO** Corporation SUMMIT, INC. CGC JAPAN Co.,Ltd. Shizutetsu Store Seiyu Co., Ltd. SOTETSU ROSEN Co., Ltd. The Daiei, Inc. Tenmaya Store Co.,Ltd. **Tobu Store** Nihon Ryutsu Sangyo Co.,Ltd. Valor Holdings Co., Ltd. FRESTA Co.,Ltd Beisia Co., Ltd. Belc CO., LTD. MARUKYOU, Inc. MANDAI Co.,Ltd. YAOKO Co.,Ltd. LIFE CORPORATION. Secoma Company, Ltd. Co-operative Union. CO-OPDELI CONSUMERS' CO-OPERATIVE UNION. U CO-OP. TOKAI CO-OP. **CO-OP Hokuriku. CO-OP KINKI.** CONSUMERS CO-OPERATIVE KOBE. COOP KYUSHU Oisix ra daichi Inc. Costco Wholesale Japan, Ltd Japan Agricultural Cooperatives EAT&FOODS Co.,Ltd. **KFC HOLDINGS JAPAN, LTD.** HACHI-BAN CO., LTD. **YOSHINOYA CO., LTD**

Watami Co., Ltd. ASAHI SHOKUHIN Co., Ltd. Ishikawa Chuou syokuhin Co.,Ltd. **ITOCHU-SHOKUHIN Co., Ltd.** KATO SANGYO CO., LTD. Kanakan Inc. KOKUBU GROUP CORP. GOGYOFUKU CO. LTD. SHIDAX CORPORATION. Japan Inforex, Inc. TAKAYAMA Co.,Ltd. TANESEI Co., Ltd. TOKAN Co.,Ltd. **TOKYO COLD CHAIN** DOSHISHA CORPORATION. Tominaga Boeki Kaisha, Ltd. NISSIN HEALTHCARE FOOD SERVICE CO., LTD **NIPPON ACCESS, INC. Nosui Corporation** Mitsubishi Shokuhin Co., Ltd Yamaboshiya Co., Ltd. FamilyMart Co., Ltd. Japanese Consumers' UCC COFFEE PROFESSIONAL CO., LTD. Akagi Nyugyo Co., Ltd. Azuma Foods Co., Ltd. ANDERSEN Co.,Ltd ANDERSEN SERVICE Co., Ltd. **ITOHAM FOODS Inc.** IMURAYA GROUP CO., LTD. Izutsu Maisen.Co.,Ltd. EBARA FOODS INDUSTRY , INC. The Oyatsu Company, Ltd. Kasugai Seika Co., Ltd. Kataoka & Co., Ltd. **KANEKA CORPORATION** Kanetetsu Delica Foods, Inc. Kanemi Co., Ltd. **Kabaya Foods Corporation KIBUN FOODS INC.**

CRESTRADE CO.LTD. COMO Co., Ltd. JR CENTRAL RETAILING PLUS Co., Ltd. JA ZEN-NOH MEAT FOODS CO., LTD. SHINOBU FOODS PRODUCTS CO., LTD. Sugakiya foods Co., Ltd. SUGIYO CO., LTD. DyDo DRINCO, INC. Takaki Bakery Co. Ltd. TAKARA SHUZO CO., LTD. TOKATSU FOODS CO., LTD. Toraku Foods Co.,Ltd. DONQ Co.,LTD. NAGATANIEN CO., LTD. Izasa Nakatanihonpo, Inc. HAKUTSURU SAKE BREWING CO., LTD. PICKLES CORPORATION FOODLINK CORPORATION Hokugan Inc. HOTEI FOODS CORPORATION co., ltd Andersen Institute of Bread & Life Co., Ltd. Marudai Food Co., Ltd. vamamori inc. YURAKU CONFECTIONERY CO., LTD. FINET, INC.

Restaurant industry ICHIBANYA CO., LTD. EAT&FOODS Co.,Ltd. **KFC HOLDINGS JAPAN, LTD.** HACHI-BAN CO., LTD. YOSHINOYA CO., LTD. Watami Co., Ltd.

Approximately 27,000Companies

0th/1st eBASE

Companies in Industries Other than Food that Adopt eBASE

 Hotel Industry Keihan Hotels & Resorts SOTETSU HOTEL Co.,Ltd. Tobu Hotel Management Co., Ltd. Resorttrust, Inc.

Drugstore Industry SUNDRUG CO.,LTD. MatsukiyoCocokara & Co.

 Housing Industry SWEDEN HOUSE Co.,Ltd.
SEKISUI HOUSE, LTD.
DAIWA HOUSE INDUSTRY CO., LTD.
TOYOTA HOUSING CORPORATION, Panasonic Homes Co., Ltd.
Mitsui Home Co.,Ltd.
MAZROC. co.ltd.
Sangetsu Corporation
DAIKEN CORPORATION
SUMITOMO FORESTRY INFORMATION SYSTEMS CO.,LTD.
Panasonic Electric Works Creates Co., Ltd.

 Home Center / Appliance Industry CAINZ CORPORATION KOHNAN SHOJI CO., LTD.
D C M Co., Ltd.
Makiya co., ltd
EDION Corporation Tiger Corporation. Daily Necessities Industry Akachan Honpo Co., Ltd. RINGBELL Co.,Ltd Kobayashi Pharmaceutical Co., Ltd. Daio Paper Corporation Unicharm Corporation PLANET,INC.

Stationery / Office Furniture Industry KOKUYO Co.,Ltd. Shachihata Inc. OKAMURA CORPORATION Kaunet Co., Ltd. PLUS CORPORATION

- Tool Industry THE KIICHI TOOLS Co., Ltd. G-NET CORPORATION Naito & Co.,Ltd. HISHIHIRA CORPORATION Fujiwara Sangyo Co., Ltd. YAMAZEN CORPORATION TONE CO., LTD.
- Fashion / Apparel Industry SHIMADA SHOJI CO., LTD. MoonStar Company.
 FIN, INC RABOKIGOSHI CO., LTD.

 Sports Equipment Industry Mega Sports Co., LTD ZETT Corporation DESCENTE LTD. NIKKI CO.,LTD.

■ Automobile Parts and Accessories Industry AUTOBACS SEVEN CO.,LTD.

Environmental / Green Industry GomunoInaki Co., Ltd. KATAYAMA CHEMICAL, INC. DIC Corporation

 Other Industry SAGAWA PRINTING CO.,LTD. CONSUMER PRODUCT END-USE RESEARCH INSTITUTE CO., LTD. HORIAKI CO., LTD. Wakisangyo Co.,Ltd

> Approximately 10,000 Companies



Oth/1st @BASE BtoB / Current Fiscal Measures and Progress

Food industry

FY2024 Result Policies

- \cdot Promoting the overall optimization of food safety information exchange.
- Continuous promotion the current business model(1st eBASE) 'FOODS eBASE'.
- Continuous promotion the de facto of the product data pooling service 'Shokuzai Ebisu' and strengthen sales promotion.
- Promotion of non-food Ebisu operation in the food retail industry.
- 2nd eBASE (BtoBtoC): Integration and deployment to the 'eShoku Ju Navi' series.

Its progress

- Sales results (3Q cumulative total) : 716 million yen (YoY: Increased by 5.8%)
- Revenue increased compared to the same quarter of the previous year due to accelerated progress in acceptance inspections for some large-scale ongoing projects.
 [Sales]
- Revenue was recognized for a part of the large-scale project involving the implementation of the "FOODS eBASE/eB-DAM" product information database, central to a new wine import trading company.
- Revenue was recognized for a portion of the ongoing project to replace the production and processing product management system for an existing major convenience store chain, as well as for the food retail public cloud migration project.

[Orders]

- A large contract was secured for a cost simulation system that integrates with "FOODS eBASE" from a new food supermarket.
- A large development contract for a packaging design check function for prepared foods and deli items, such as side dishes and bento boxes, was secured from another major convenience store chain separate from the one mentioned earlier.

Oth/1st eBASE BtoB / Current Fiscal Measures and Progress

Daily necessities goods industry

FY2024 Result Policies

- Promote total optimization of the product information exchange environment in the Daily necessities goods industry (Drugstore industry, Home center industry, Home appliance industry, Stationery industry, Sporting goods industry, Car accessory industry, Mail order industry, etc.).
- Promote sales promotion of 'Shozai Ebisu' with a focus on the product data pool service 'Nichizatsu Ebisu'.
- Deployment of customized integrated product database development for client companies, as well as the construction of large-scale product database type websites.
- 2nd eBASE (BtoBtoC): Integration and deployment to the 'eShoku Ju Navi' series.

Its progress

- Sales results (3Q cumulative total) : 790 million yen (YoY: Increased by 62.6%)
- Sales significantly increased compared to the same quarter of the previous year, due to the smooth progress of orders in various industries and the advance in acceptance inspections for multiple large projects.

[Sales]

- Revenue was recognized for a portion of the large upsell continuing project for constructing a simple quotation creation site from an existing office furniture manufacturer.
- Revenue was recognized for a portion of the ongoing project for the construction of an integrated product database using the catalog production support system "eB-DBP" and the product master system "MDM eBASE," which were newly ordered by a catalog gift business operator.
- Revenue was recognized from one new major home center and two new major drugstore chains for "MDM eBASE," which connects with "Shozai Ebisu Master Data Ebisu." Additionally, for one of these companies, revenue was also recognized for "PDM eBASE" packaged as a set for private label (PB) products.
- Revenue was recognized for a project involving the construction of an integrated product information database from an existing tools and electrical materials wholesaler, billed as a "Middleware eBASE" project.

[Orders]

• An order was received from a new tool and electrical material wholesaler for the construction of an integrated product information database as a "Middleware eBASE" project, and revenue was recognized for the requirements definition stage.

Oth/1st eBASE BtoB / Current Fiscal Measures and Progress

Housing industry

FY2024 Result Policies

- Promotion of the de facto product data pool service 'Jutaku Ebisu'.
- Promoting the sale of 'Shozai Ebisu' mainly through 'Housing Ebisu'.
- Deployment of customized integrated product database development for building material manufacturers, component manufacturers, and others, as well as the construction of large-scale product database type websites.
- 2nd eBASE (BtoBtoC): Integration and deployment to the 'eSumai Navi'.
- \rightarrow Expansion of 'eSumai Navi' for general building material purposes based on 'Jutaku Ebisu'.

Its progress

- Sales results (3Q cumulative total) : 173 million yen (YoY: Decrease by 6.2%)
- Sales slightly decreased compared to the same quarter of the previous year, due to delays in receiving orders for large projects and in rolling out promotional campaigns.

[Sales]

• Revenue was recognized for the environmental setup of an electronic owner's manual system for homeowners utilizing "eSumai Navi" at a newly introduced third major house manufacturer.

[Orders]

• We have received a new project to replace the product database-type web catalog site for a major lighting equipment manufacturer.

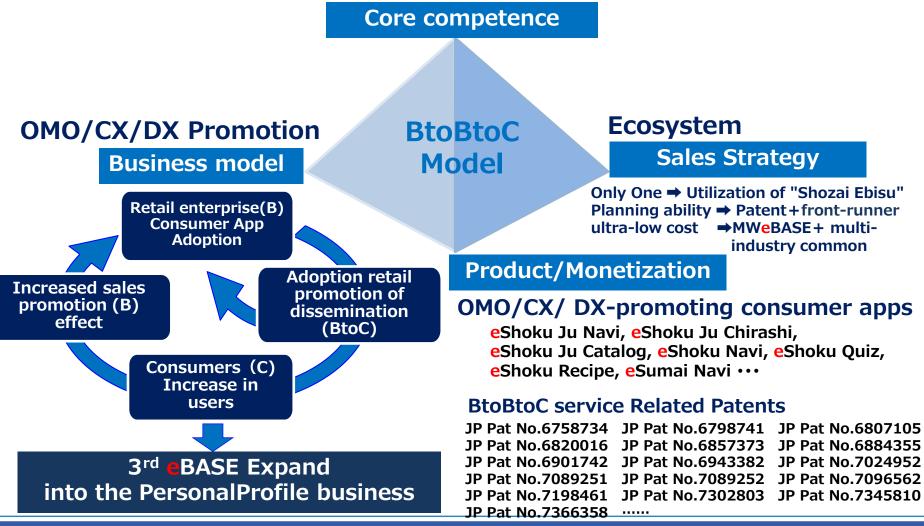
eBASE Business Report

Overview and Progress of BtoBtoC Business Strategies (2nd)

eBASE Copyright(C) **e**BASE Co.,Ltd. All Rights Reserved

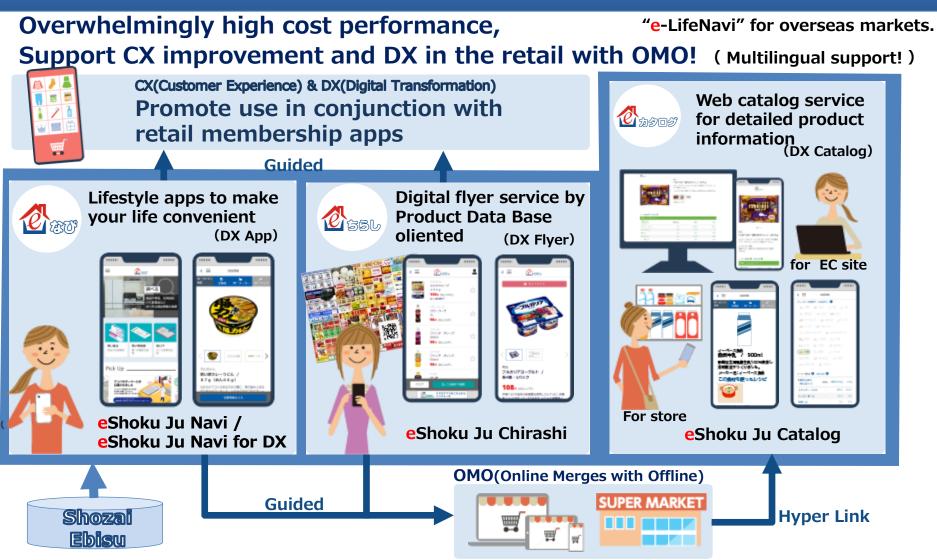
^{2nd eBASE} BtoBtoC/ Business Strategy for Utilizing Consumer Product Information





2nd eBASE

A consumer lifestyle app that integrates all product categories "eShoku Ju Navi"

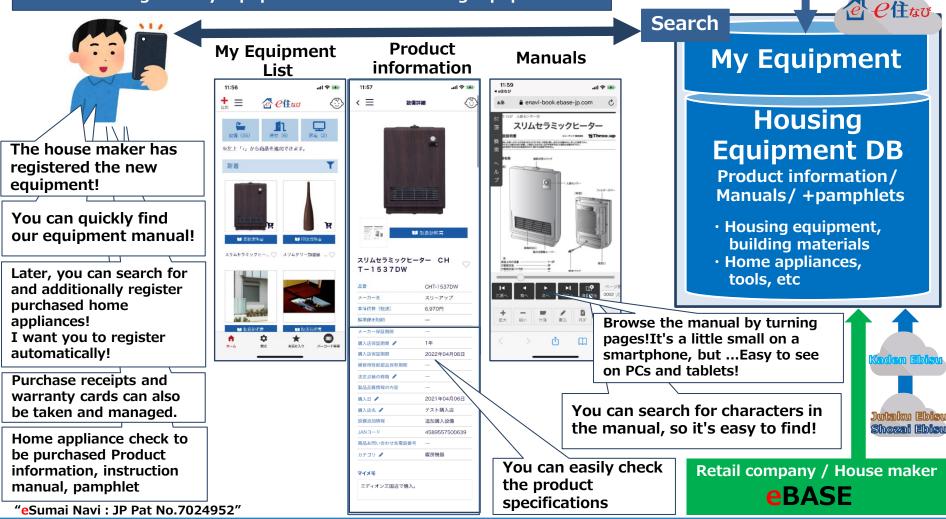


"eShoku Ju Chirashi : JP Pat No.6943382" "eShoku Recipe : JP Pat No.7198461, JP Pat No.6758734, JP Pat No.7089251, JP Pat No.7302803" "eShoku Ju Navi : JP Pat No.7089252" Note) "eShoku ju Navi for DX" is a DX (Digital Transformation) promotion tool for retailers and manufacturers, and it's an easy-order style DX app that tailors the functions of "eShoku ju Navi" to the individual company's products.

2nd **e**BASE Promotion of Living Life DX&OMO "**e**Sumai Navi"

eSumai Navi Disclosure of product information and manuals for home appliances and housing equipment to consumers in one go.

Search and register My Equipment from the Housing Equipment DB



BASE BtoBtoC / Current Fiscal Measures and Progress

[BtoBtoC]

- Costco Wholesale Japan Ltd. is continuously operating "eShoku ju Navi for DX" in the food courts of all 32 stores nationwide.
- Makiya Co., Ltd. is currently developing the "eShoku ju Chirashi" for its launch in February 2024.
- A proof of concept (PoC) for the "eShoku ju Catalog for Stores" is currently being conducted in the vegetable and produce sections of select grocery retail stores.
- A Proof of Concept (PoC) for the "eShoku ju Catalog for Stores" has been initiated in the processed food sections of select general retail stores.
- In the housing industry, the "eSumai Navi" service for owners of subdivision houses has been launched by the second major housebuilder.
- The third major housebuilder also held a briefing for suppliers in preparation for the operation of "eSumai Navi."

[Patent Strategy]

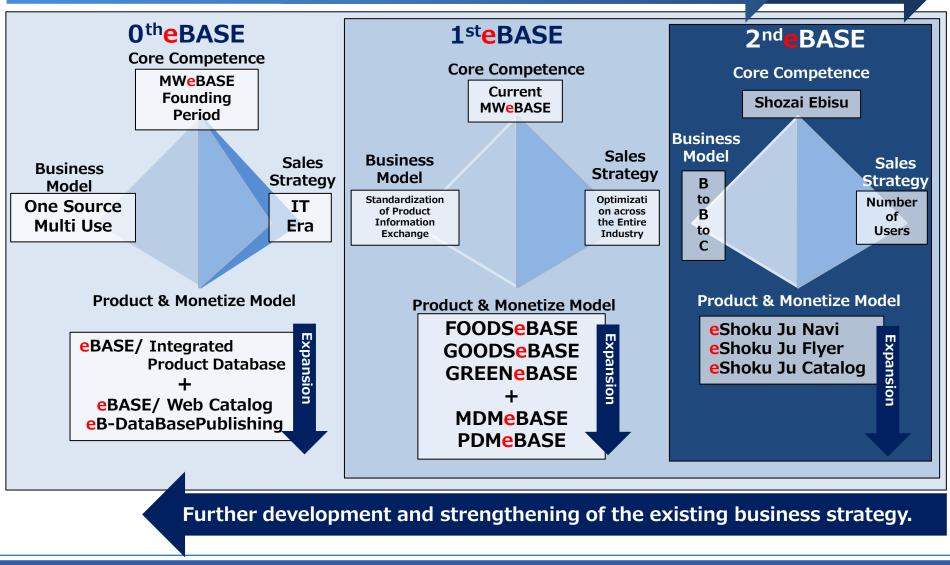
- Receipt Database Information Matching and Analysis Advisory System (JP Patent No. 7366358).
- Processed Food Recipe Automatic Generation System (JP Patent No. 7369392)



eBASE Copyright(C) **e**BASE Co.,Ltd. All Rights Reserved

eBASE business strategy and its implementation

Business strategy 0^{the}eBASE → 1steBASE → 2ndeBASE 3rdeBASE



eBASE-PLUS Business Report

Business Overview and Progress

eBASE Copyright(C) eBASE Co.,Ltd. All Rights Reserved

Overview of eBASE-PLUS Business

"IT development outsourcing business" including contracted development, contracted operation, and contracted server maintenance for client companies.

♦ IT system solutions

1Software Development

Supports planning, analysis, design, construction, introduction, operation management, and maintenance.

②Infrastructure construction

Supports server and client environment construction work.

♦ Support Service

①Integrated operation management

Supports the operation of IT systems.

2Help Desk Services

Help desk from primary support to secondary support that requires technical skills.

eBASE-PLUS / Current Fiscal Measures and Progress

eBASE-PLUS Business (IT Outsourcing Business)

FY2024 Result Policies

- Maintain the existing IT development outsourcing business.
- Promoting the continuation of existing measures as a stable low-growth model.
- Continuation of new talent recruitment and development through an education system.
- Linkage with **eBASE** Business.
- Promote quality M&A deals.

Its progress

- Sales results (3Q cumulative total) : 1,918 million yen (YoY: Increased by 5.6%)
- Profit results (3Q cumulative total) : 289 million yen (YoY: Increased by 7.5%)
- Sales and profit increased compared to the year-on-year.
- \cdot We focused on acquiring projects that align with customer needs.
- We are continuously enhancing our proprietary online education system to focus on the training of new recruits and existing employees, aiming to upscale their skills for a shift towards high-value projects that require high-level expertise.
- We are continuously engaging in diligent price negotiations with our customers.

Corporate Philosophy of the eBASE Group



Precautions on handling of this document

This document was prepared for the purpose of explaining the results of operations and understanding of the Company, and is not intended to solicit investment from the Company.

This document is prepared with care to ensure accuracy, but is not guaranteed to be complete. We are not responsible for any damage or damage caused by the information in this document.

The performance forecasts and future forecasts contained in this document were determined by the Company based on information available at the time of preparation of this document, and include potential risks and uncertainties. As a result, actual results may differ materially from the forward-looking statements referred to or described in the forward-looking statements due to various factors, including changes in the business environment.

The information is prepared in Japanese and its English translation is provided for the convenience of overseas investors. In the event of any discrepancy between the Japanese and English interpretations, the Japanese will prevail.

For IR inquiries, please use the "IR Inquiries" form on our website.